



Fitting Instructions for RAD0179BK Radiator Guard HONDA CBR 300R '14-





In This Kit There Should Be 1x Radiator Guard (RAD0179BK) 2x 100mm Lengths of self-adhesive Foam 2x Cable Ties



Picture 1



Picture 2

R&G Racing Unit 1, Shelley's Lane, East Worldham, Alton, Hampshire, GU34 3AQ Tel: +44 (0)1420 89007 Fax: +44 (0)1420 87301 www.rg-racing.com Email: info@rg-racing.com







Picture 3

Picture 4

GENERAL TORQUE SETTINGS

M4 BOLT = 8Nm M5 BOLT = 12Nm M6 BOLT = 15Nm M8 BOLT = 20Nm M10 BOLT = 40Nm M12 NYLOC NUT = 40Nm

TOOLS REQUIRED

- 10mm Spanner or socket and wrench.
 - Cable Cutters

FITTING INSTRUCTIONS

- To fit the radiator guard to the bike cut the foam strip provided into 10mm wide pieces and stick them to the back of the radiator guard frame, so that they sit between the radiator guard and the radiator.
- Remove the fairing from the left side of the bike to gain access to the radiator.
- Remove the 10mm A/F bolt that secures the top of the radiator in place, as arrowed in picture 1.
- Offer the R&G Radiator Guard into place and re-fit the OEM bolt through the radiator guard mounting hole and rubber mount on the radiator before tightening into the threaded boss on the

R&G Racing

Unit 1, Shelley's Lane, East Worldham, Alton, Hampshire, GU34 3AQ

Tel: +44 (0)1420 89007 Fax: +44 (0)1420 87301 www.rg-racing.com Email: info@rg-racing.com



frame, as shown in pictures 2 & 3. The radiator may need to be gently pushed backwards in order to get the radiator guard mount past the brake line mount.

- On the bottom of the radiator guard, loop one cable tie through the slotted bottom mounts on either side of the radiator guard, then around the bottom mounting bracket on the radiator, before tightening, as shown in picture 4.
- Check all bolts are tight and that the radiator guard is securely mounted.
- Re-fit the left side faring.

ISSUE 1 22/10/2014 (AR)

Digital copies of these instructions are available to download from www.rg-racing.com

CONSUMER NOTICE


The catalogue description and any exhibition of samples are only broad indications of the Products and R&G may make design changes which do not diminish their performance or visual appeal and supplying them in such state shall conform to the order. The Buyer acknowledges no representation or warranty (other than as to title) has been given or will apply to the Products other than those in R&G's order or confirmation and the Buyer confirms it has chosen the Products as being of merchantable quality and suitable for its particular purposes. Where R&G fits the Products or undertakes other services it shall exercise reasonable skill and care and rectify any fault free of charge unless the workmanship has been disturbed. The Buyer is responsible for ensuring that the warranty on the motorcycle is not affected by the fitting of the Products. On return of any defective Products R&G shall at its option either supply a replacement or refund the purchase money but shall not be liable if the Products have been modified or used or maintained otherwise than in accordance with R&G's or manufacturer's instructions and good engineering practice or if the defect arises from accident or neglect. Other than identified above and subject to R&G not limiting its liability for causing death and personal injury, it shall not be liable for indirect or consequential loss and otherwise its liability shall be limited to the amounts paid by the Buyer for the Products or the fitting or service concerned. These terms do not affect the Buyer's statutory rights.

R&G RACING RETURNS POLICY (NON-FAULTY GOODS)

Returns must be pre-authorised (if not pre-authorised the return will be rejected). Goods may only be returned direct to us if they were purchased direct from us (customer must prove if necessary). Otherwise to be returned to original vendor. Goods must be in re-sellable condition, in the opinion of R&G Racing. All returns are subject to a 25% restocking and handling fee (25% of the gross value exc. P&P - a the prevailing price at time of purchase). The customer must pay any and all carriage charges. No returns of discontinued products, unless within 14 days of purchase. This policy does not affect your statutory rights and does not refer to faulty goods.



Instructions de montage RAD0179BK Grille de protection radiateur HONDA CBR 300R '14-





<u>Le kit doit contenir :</u> 1x Grille de protection radiateur (RAD0179BK) 2x 100mm Longueurs de mousse autocollante 2x Colliers de serrage.



Photo 1



Photo 2

R&G Racing Unit 1, Shelley's Lane, East Worldham, Alton, Hampshire, GU34 3AQ Tel: +44 (0)1420 89007 Fax: +44 (0)1420 87301 www.rg-racing.com Email: info@rg-racing.com







Photo 3

Photo 4

COUPLES DE SERRAGE RECOMMANDES

M4 BOULON = 8Nm M5 BOULON = 12Nm M6 BOULON = 15Nm M8 BOULON = 20Nm M10 BOULON = 40Nm M12 ECROU = 40Nm

TOOLS REQUIRED

- Clé à molette 10mm.
 - Pince coupante

INSTRUCTIONS DE MONTAGE

- Pour monter la grille de protection radiateur sur la moto, couper la mousse fournie en bandeaux de 10mm de large et collez les au bas du cadre de grille de protection radiateur, de façon à ce qu'ils se placent entre la grille de protection radiateur et le radiateur.
- Enlever le carénage du coté gauche de la moto, pour avoir accès au radiateur.
- Enlever le boulon 10mm qui fixe le haut du radiateur en place, voir photo 1.
- Mettre la grille de protection R&G en place puis remettre le boulon d'origine dans le trou de fixation de la grille de protection et le support de caoutchouc sur le radiateur avant de serrer dans le patron fileté du cadre, voir photos 2 & 3. *Vous pourriez avoir besoin de tirer légèrement le*

R&G Racing

Unit 1, Shelley's Lane, East Worldham, Alton, Hampshire, GU34 3AQ Tel: +44 (0)1420 89007 Fax: +44 (0)1420 87301 <u>www.rg-racing.com</u> Email: <u>info@rg-racing.com</u>



radiateur en arrière pour permettre au support de grille de protection de laisser passer le support de ligne de frein..

- Sur le bas de la grille de protection, encerclez un collier de serrage dans les supports du bas de chaque coté de la grille de protection, puis encerclez le support de fixation du bas sur le radiateur, avant de serrer, voir photo 4.
- Vérifier le serrage de tous les boulons et que la grille de protection soit correctement fixée en position.
- Remettre le carénage du coté gauche.

ISSUE 1 22/10/2014 (AR)

Ces instructions de montage sont disponibles sur www.rg-racing.com

CONSUMER NOTICE

The catalogue description and any exhibition of samples are only broad indications of the Products and R&G may make design changes which do not diminish their performance or visual appeal and supplying them in such state shall conform to the order. The Buyer acknowledges no representation or warranty (other than as to title) has been given or will apply to the Products other than those in R&G's order or confirmation and the Buyer confirms it has chosen the Products as being of merchantable quality and suitable for its particular purposes. Where R&G fits the Products or undertakes other services it shall exercise reasonable skill and care and rectify any fault free of charge unless the workmanship has been disturbed. The Buyer is responsible for ensuring that the warranty on the motorcycle is not affected by the fitting of the Products. On return of any defective Products R&G shall at its option either supply a replacement or refund the purchase money but shall not be liable if the Products have been modified or used or maintained otherwise than in accordance with R&G's or manufacturer's instructions and good engineering practice or if the defect arises from accident or neglect. Other than identified above and subject to R&G not limiting its liability for causing death and personal injury, it shall not be liable for indirect or consequential loss and otherwise its liability shall be limited to the amounts paid by the Buyer for the Products or the fitting or service concerned. These terms do not affect the Buyer's statutory rights.

R&G RACING RETURNS POLICY (NON-FAULTY GOODS)

Returns must be pre-authorised (if not pre-authorised the return will be rejected). Goods may only be returned direct to us if they were purchased direct from us (customer must prove if necessary). Otherwise to be returned to original vendor. Goods must be in re-sellable condition, in the opinion of R&G Racing. All returns are subject to a 25% restocking and handling fee (25% of the gross value exc. P&P – at the prevailing price at time of purchase). The customer must pay any and all carriage charges. No returns of discontinued products, unless within 14 days of purchase. This policy does not affect your statutory rights and does not refer to faulty goods.