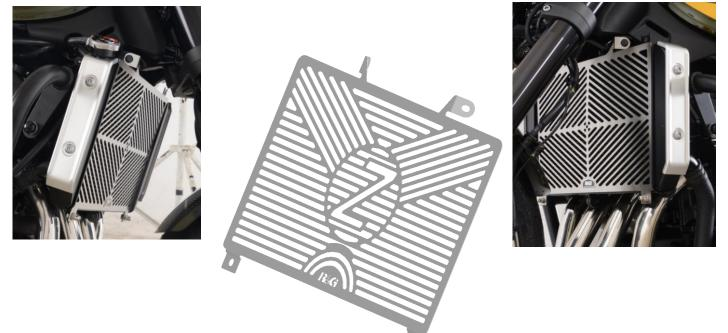
BRG0026



FITTING INSTRUCTIONS FOR BRG0026 BRANDED RADIATOR GUARD FOR KAWASAKI Z900 2017-/Z900RS 2021-



THIS KIT CONTAINS THE ITEMS PICTURED AND LABELLED OVER PAGE.

SOME PARTS MAY BE SHOWN FOR CLARITY OF INSTRUCTIONS ONLY.

DO NOT PROCEED UNTIL YOU ARE SURE ALL PARTS ARE PRESENT.

PLEASE READ ALL INSTRUCTIONS BEFORE PROCEEDING.

IF IN ANY DOUBT WHEN FITTING OUR PRODUCTS, CONSULT ONE OF OUR DEALERS OR HAVE FITTED BY A QUALIFIED TECHNICIAN.

PLEASE NOTE THAT THE WAY THE KIT IS PACKED DOES NOT NECESSARILY REPRESENT THE

WAY OF MOUNTING TO THE BIKE.

IN THE EVENT OF RUBBER WASHERS BEING USED TO HOLD COMPONENTS ONTO BOLTS,

THESE RUBBER WASHERS CAN BE THROWN AWAY.

DIGITAL COPIES OF THESE INSTRUCTIONS ARE AVAILABLE FROM:

WWW.RG-RACING.COM



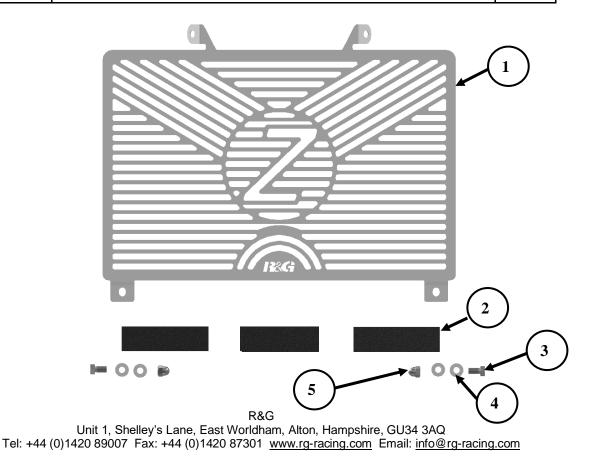
TOOLS REQUIRED

 \bullet Socket set to include 10 socket and wrench.

• Set of metric Allen keys.

- M4 BOLT = 8Nm
- M5 BOLT = 12Nm
- M6 BOLT = 15Nm
- M8 BOLT = 20Nm
- M10 BOLT = 40Nm
- M12 BOLT = 40Nm

LEGEND		
ITEM NO.	DESCRIPTION	QTY
ITEM 1	BRANDED RADIATOR GUARD (RAD0026SSCOMP FIN)	1
ITEM 2	SELF ADHESIVE FOAM x 100mm LONG	3
ITEM 3	M6x12mm LONG HEX HEAD BOLTS	2
ITEM 4	M6 WASHERS	2
ITEM 5	MP DOME NUTS	2



LEGEND

BRG0026




BRG0026



Picture 1




Picture 2




Picture 3



Picture 4



Picture 5



Picture 6



FITTING INSTRUCTIONS

- To fit the radiator guard to the bike, cut the foam strip (item 2) provided into 10mm wide pieces and stick them to the back of the radiator guard frame (item 1), so that they sit between the radiator guard and the radiator.
- Remove the two-upper radiator mounting bolts arrowed in **pictures 1** and **2**.
- Offer the radiator guard into position as shown in the top pictures and secure using the original bolts in the upper mounts as shown in **pictures 3** and **4** (do not fully tighten at this stage).
- Place two of the M6 hex headed bolts with washers (**items 3 and 4**) though the two lower mounting brackets (as shown in **pictures 5 and 6**) and secure using the two dome headed nuts with washers (**items 4 and 5**).
- Finally tighten all bolts and nuts.

ISSUE 1 12/04/2021 (NSY)

CONSUMER NOTICE

The catalogue description and any exhibition of samples are only broad indications of the Products and R&G may make design changes which do not diminish their performance or visual appeal and supplying them in such state shall conform to the order. The Buyer acknowledges no representation or warranty (other than as to title) has been given or will apply to the Products other than those in R&G's order or confirmation and the Buyer confirms it has chosen the Products as being of merchantable quality and suitable for its particular purposes. Where R&G fits the Products or undertakes other services it shall exercise reasonable skill and care and rectify any fault free of charge unless the workmanship has been disturbed. The Buyer is responsible for ensuring that the warranty on the motorcycle is not affected by the fitting of the Products. On return of any defective Products R&G shall at its option either supply a replacement or refund the purchase money but shall not be liable if the Products have been modified or used or maintained otherwise than in accordance with R&G's or manufacturer's instructions and good engineering practice or if the defect arises from accident or neglect. Other than identified above and subject to R&G not limiting its liability for causing death and personal injury, it shall not be liable for indirect or consequential loss and otherwise its liability shall be limited to the amounts paid by the Buyer for the Products or the fitting or service concerned. These terms do not affect the Buyer's statutory rights.


R&G RETURNS POLICY (NON-FAULTY GOODS)

Returns must be pre-authorised (if not pre-authorised the return will be rejected). Goods may only be returned direct to us if they were purchased direct from us (customer must prove if necessary). Otherwise to be returned to original vendor. Goods must be in re-sellable condition, in the opinion of R&G. All returns are subject to a 25% restocking and handling fee (25% of the gross value exc. P&P – at the prevailing price at time of purchase). The customer must pay any and all carriage charges. No returns of discontinued products, unless within 14 days of purchase. This policy does not affect your statutory rights and does not refer to faulty goods.

BRG0026



NOTICE DE MONTAGE BRG0026 GRILLE DE PROTECTION RADIATEUR POUR KAWASAKI Z900 2017-/Z900RS 2021-



CE KIT CONTIENT LES ARTICLES ILLUSTRES ET ETIQUETES SUR LA PAGE.

CERTAINES PARTIES PEUVENT ETRE PRESENTES UNIQUEMENT POUR LA CLARTE DES

INSTRUCTIONS.

NE PAS PROCEDER AU MONTAGE TANT QUE VOUS N'ETES PAS SUR QUE TOUTES LES PIECES

SOIENT PRESENTES.

VEUILLEZ LIRE TOUTES LES INSTRUCTIONS AVANT DE CONTINUER.

EN CAS DE DOUTE LORS DU MONTAGE DE NOS PRODUITS, CONSULTEZ UN DE NOS REVENDEURS OU FAITES APPEL A UN TECHNICIEN QUALIFIÉ.

VEUILLEZ NOTER QUE LA FAÇON DONT LE KIT EST EMBALLE NE REPRESENTE PAS

NECESSAIREMENT LA MANIERE DE LE MONTER SUR LA MOTO.

SI DES RONDELLES EN CAOUTCHOUC SONT UTILISEES POUR MAINTENIR LES COMPOSANTS

SUR LES BOULONS, ELLES PEUVENT ETRE JETEES.

NOTICE DISPONIBLE AU TELECHARGEMENT SUR : <u>WWW.RG-RACING.COM</u>

R&G

Unit 1, Shelley's Lane, East Worldham, Alton, Hampshire, GU34 3AQ Tel: +44 (0)1420 89007 Fax: +44 (0)1420 87301 www.rg-racing.com Email: info@rg-racing.com



OUTILS REQUIS

- Clé à cliquet + douilles 4mm et 8mm
- Clés Allen

VALEURS DE SERRAGE

- M4 BOULON = 8Nm
- M5 BOULON = 12Nm
- M6 BOULON = 15Nm
- M8 BOULON = 20Nm
- M10 BOULON = 40Nm
- M12 BOULON = 40Nm

<u>LÉGENDE</u>

ARTICLE NO.	DESCRIPTION	QTÉ	
ARTICLE 1	GRILLE DE PROTECTION RADIATEUR (RAD0026SSCOMP FIN)	1	
ARTICLE 2	MOUSSE AUTOCOLLANTE x 100mm DE LONG	3	
ARTICLE 3	M6x12mm BOULONS	2	
ARTICLE 4	M6 RONDELLES	2	
ARTICLE 5	MP ÉCROUS	2	

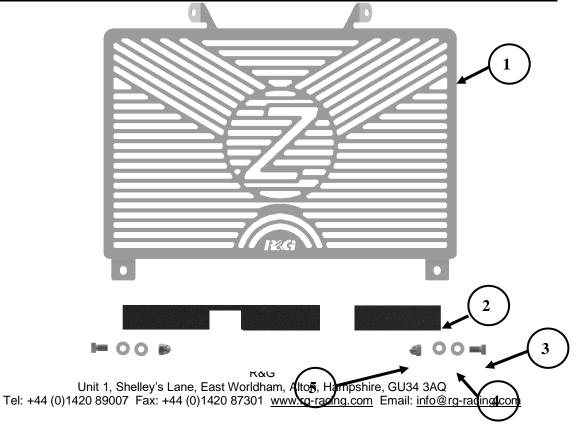






Photo 1



Photo 2




Photo 3



Photo 4




Photo 5




Photo 6



NOTICE DE MONTAGE

- Pour monter la protection de radiateur sur la moto, découpez la bande de mousse (article 2) fournie en morceaux de 10 mm de large et collez-les à l'arrière du cadre de protection de radiateur (article 1), de manière à ce qu'elles se placent entre la protection de radiateur et le radiateur.
- Retirez les deux boulons de fixation du radiateur supérieurs indiqués par les flèches sur les photos 1 et 2.
- Présentez la protection du radiateur en position comme indiqué sur les photos du haut et fixez-la à l'aide des boulons d'origine dans les supports supérieurs comme indiqué sur les photos 3 et 4 (ne serrez pas complètement à ce stade).
- Placez deux des boulons à tête hexagonale M6 avec rondelles (articles 3 et 4) dans les deux supports de montage inférieurs (comme indiqué sur les photos 5 et 6) et fixez-les à l'aide des deux écrous à tête bombée avec rondelles (articles 4 et 5).
- Enfin, serrez tous les boulons et écrous.

ISSUE 1 12/04/2021 (NSY)

CONSUMER NOTICE

The catalogue description and any exhibition of samples are only broad indications of the Products and R&G may make design changes which do not diminish their performance or visual appeal and supplying them in such state shall conform to the order. The Buyer acknowledges no representation or warranty (other than as to title) has been given or will apply to the Products other than those in R&G's order or confirmation and the Buyer confirms it has chosen the Products as being of merchantable quality and suitable for its particular purposes. Where R&G fits the Products or undertakes other services it shall exercise reasonable skill and care and rectify any fault free of charge unless the workmanship has been disturbed. The Buyer is responsible for ensuring that the warranty on the motorcycle is not affected by the fitting of the Products. On return of any defective Products R&G shall at its option either supply a replacement or refund the purchase money but shall not be liable if the Products have been modified or used or maintained otherwise than in accordance with R&G's or manufacturer's instructions and good engineering practice or if the defect arises from accident or neglect. Other than identified above and subject to R&G not limiting its liability for causing death and personal injury, it shall not be liable for indirect or consequential loss and otherwise its liability shall be limited to the amounts paid by the Buyer for the Products or the fitting or service concerned. These terms do not affect the Buyer's statutory rights.

R&G RETURNS POLICY (NON-FAULTY GOODS)

Returns must be pre-authorised (if not pre-authorised the return will be rejected). Goods may only be returned direct to us if they were purchased direct from us (customer must prove if necessary). Otherwise to be returned to original vendor. Goods must be in re-sellable condition, in the opinion of R&G. All returns are subject to a 25% restocking and handling fee (25% of the gross value exc. P&P – at the prevailing price at time of purchase). The customer must pay any and all carriage charges. No returns of discontinued products, unless within 14 days of purchase. This policy does not affect your statutory rights and does not refer to faulty goods.